# GeoComply Overview of Ontario Market Data

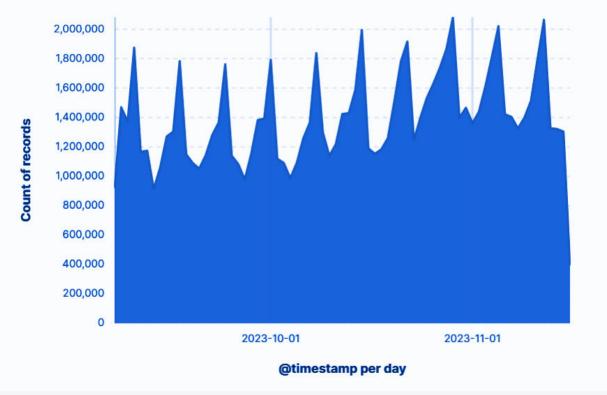
November 2023



#### NFL Kickoff 2023 Fuels ON Market

The 10 Sundays of NFL

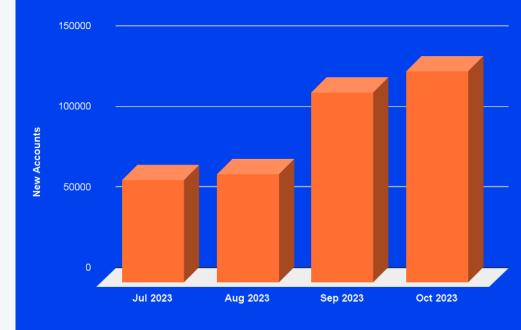
57% increase in geolocation volumes on NFL Sundays





## NFL Kickoff = 90% Increase in New Player Accounts

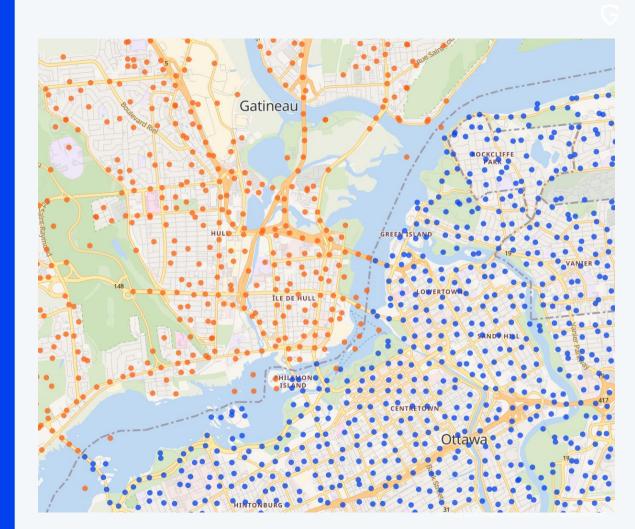
- Jul-Aug 2023 = 131k new player accounts
- Sept-Oct 2023 = 250k new player accounts



## Protecting Ontario's Border

**105k** attempts from QC blocked since NFL Kickoff 2023

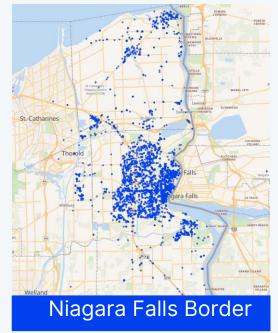
- Orange dots = failing transactions
- Blue dots = passing transactions



#### Maximizing Near-Border Play Enhancing the Ontario Market with Precision GeoLocation

In the past 30 days, GeoComply processed over 15.9m checks within 10 km of the Ontario border with a 99.8% pass rate







#### Ontario's thriving market is a magnet for players everywhere!

#### Progressive attempts players use to access ON



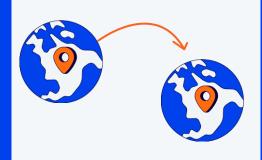
Step 1: Spoof IP Address

Players first use IP anonymizers such as Proxy Servers



Step 2: Spoofing Software

When IP spoofing is blocked, players proceed to more sophisticated spoofing software such as Fake Location Apps.



Step 3: Find a Proxy

When all other efforts are frustrated, players find a proxy within Ontario to place wagers.



#### 750k Out-of-Province attempts blocked (IP spoofing)

Sep 7 - Nov 15 2023

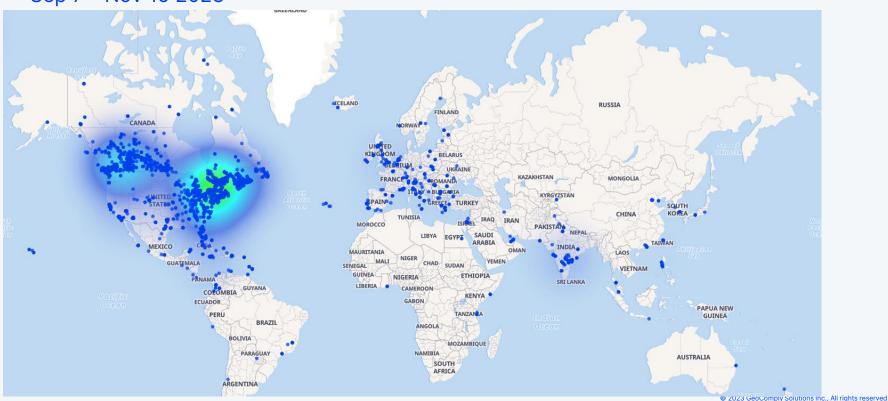


Orange dots = true location

Line connects true location to falsified IP location

#### 78k Out-of-Province attempts blocked (spoofing software)

Sep 7 - Nov 15 2023





#### 2.3k Out-of-Province suspected proxy betting attempts

#### **Location Jumping to Ontario**

Top 10 Jurisdictions Where Jumps Begin

Period: Sep 07 - Nov 16



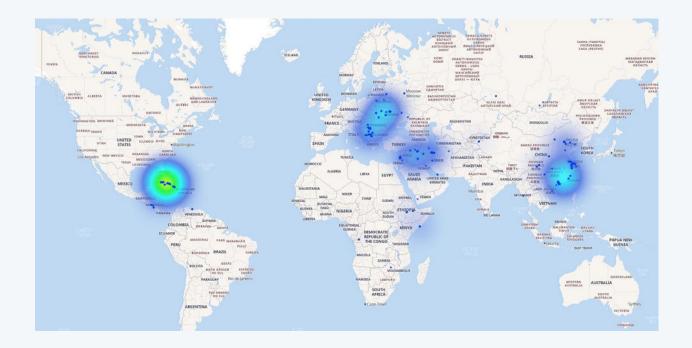




## Prevented 1,900 Access Attempts from Sanctioned Regions Since NFL Kickoff

### Top 3 Sanctioned Regions


- 33.5% of attempts originated from Ukraine
- 28.6% of attempts originated from Cuba
- 11% of attempts originated from China



#### **Analyzing Fan Behavior:**

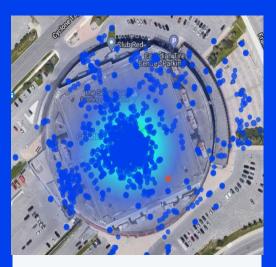
#### **©**

#### Is poor connectivity hampering fan engagement



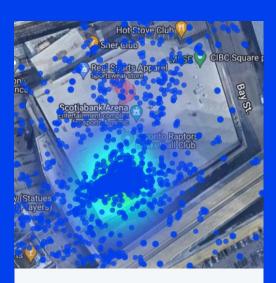
#### **Rogers Center**

.97% of all geolocation checks connected to wifi (data from Sep 29, 30 & Oct 1 games)



#### Canadian Tire Center

**7.2%** of all geolocation checks connected to wifi (data from Nov 9, 11 & 14 games)



#### Scotiabank Arena

7.2% of all geolocation checks connected to wifi(data from Nov 8, 10 & 11 games)

Boston Bruins: 4% wifi connections but 4x geolocation checks as Senators & 3x Leafs (data from Oct 28, 30 & Nov 2 games)



## Raptors fan engagement outpaces Leafs by 73%

Leafs home games Nov 11 & 12

1,041 average geolocation checks

Raptors home games Nov 13 & 15

• 1,796 average geolocation checks

